



### **Tourism Investment Overview**

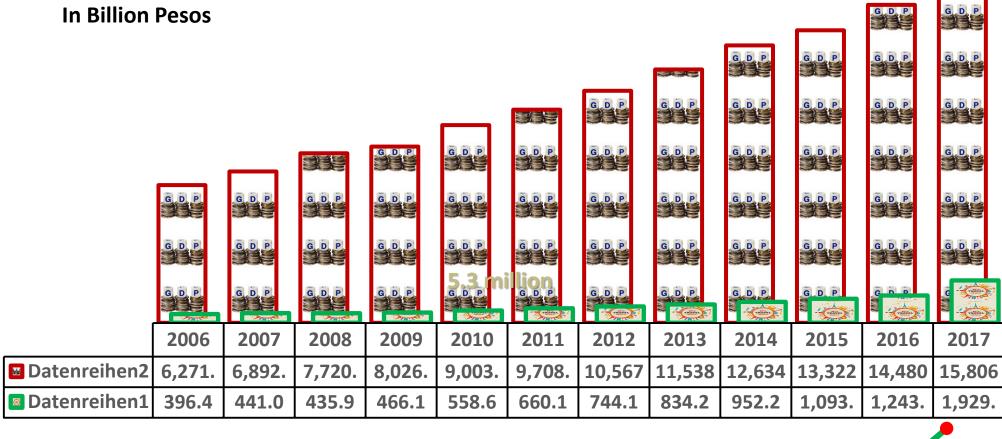
SHAHLIMAR HOFER TAMANO Regional Director, DOT-Central Visayas





Source: 2017 Philippine Tourism Satellite Account, PSA

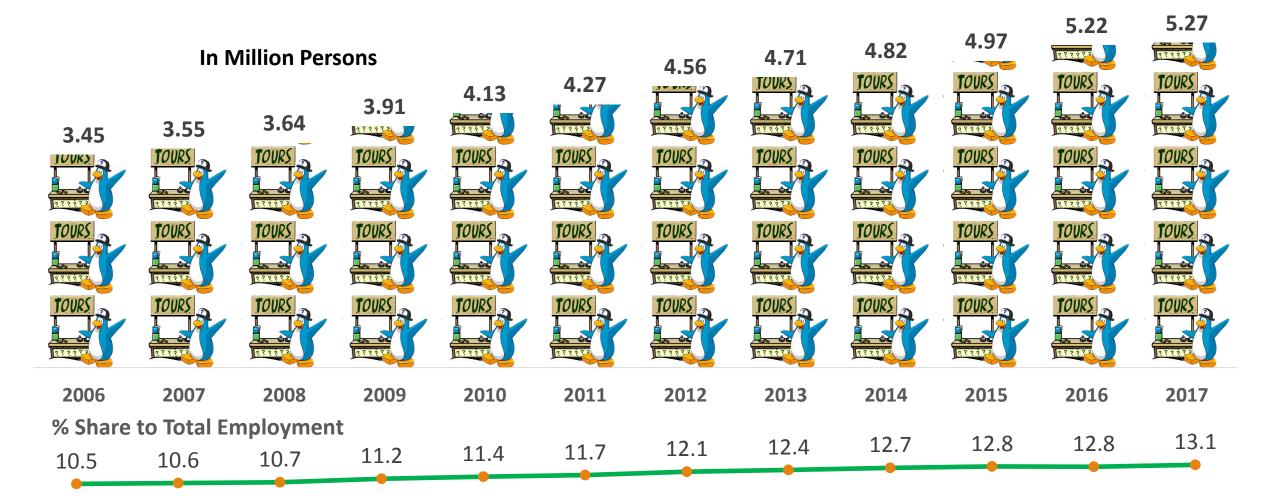
### **PTSA Estimates: Tourism Contribution to GDP**





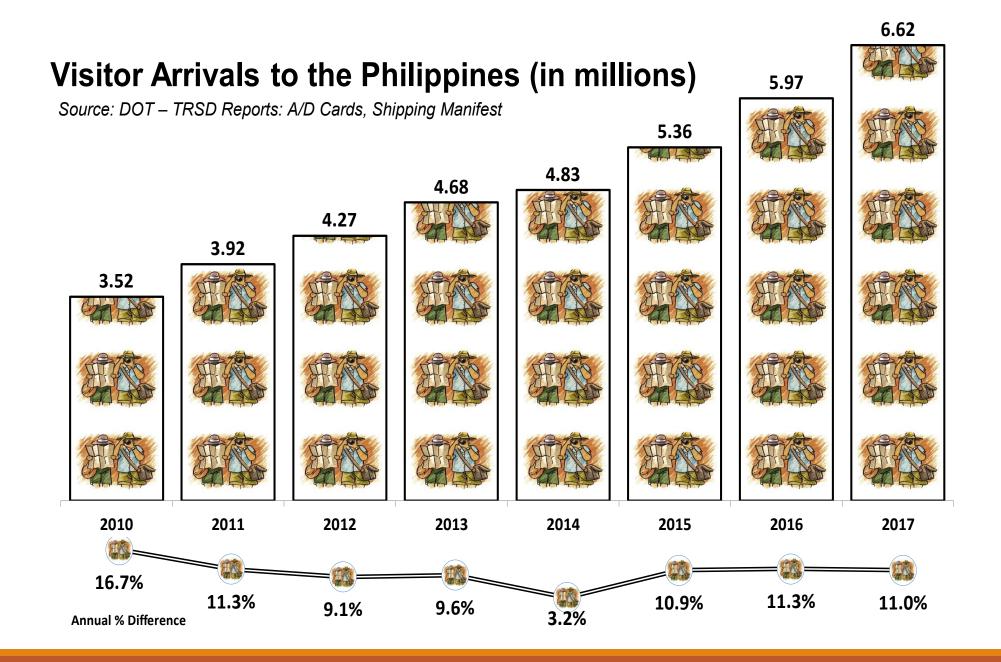


### PTSA Estimates: Tourism's Contribution to Total Employment

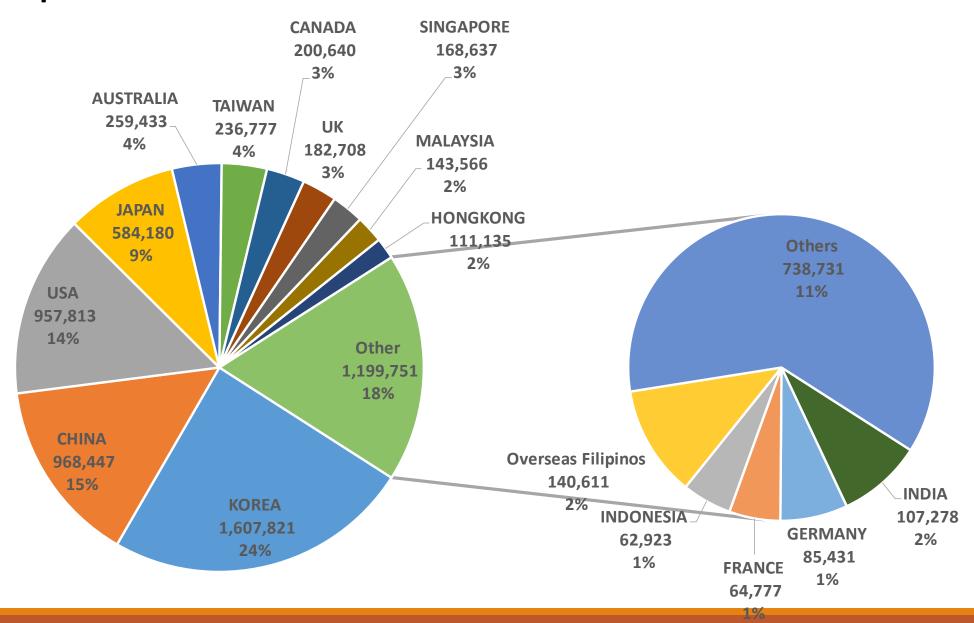


Source: PSA





### **Top Visitor Market for 2017**





### Philippine Visitor Receipts (in Billion US\$)

Source: DOT 6.8



### **Inbound Tourism**

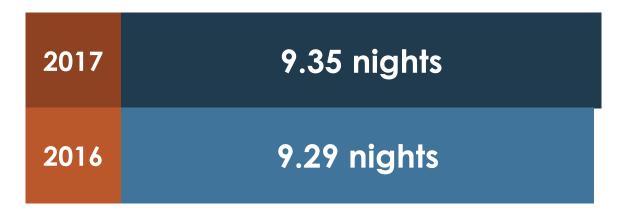


Average Daily Expenditure

2017	US\$ 125.65	
2016	US\$ 100.23	25.36%

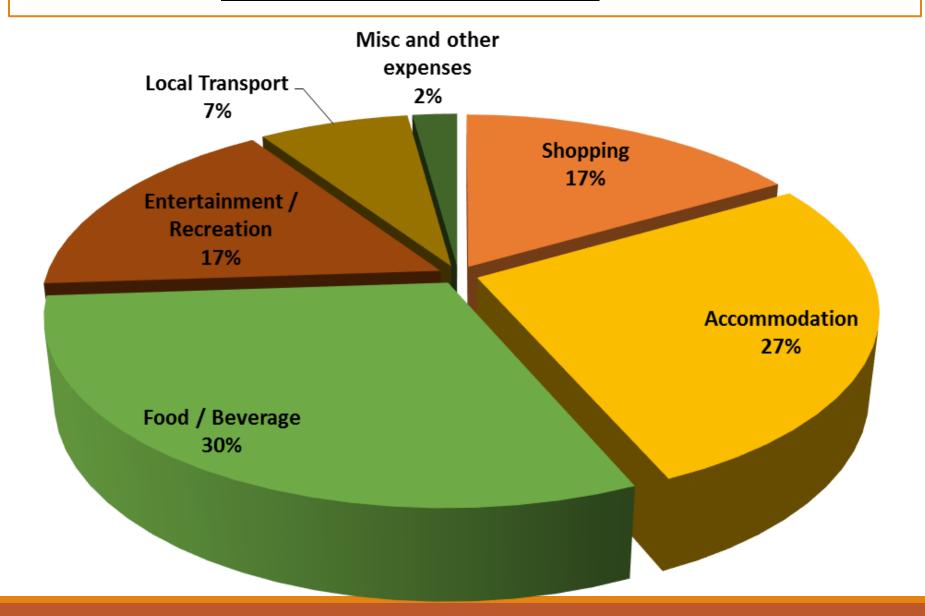


Average Length of Stay



Source: Visitor Sample Survey

### **Int'l Visitor's Average Daily Expenditure** for 2017 = US\$ 125.65



### 2017 Top Market's Average Expenditure and Length of Stay (N)

Market	ALOS	ADE	Exp. per Capita
KOREA	5.9	\$246.67	\$1,455.35
CHINA	6.3	\$232.97	\$1,474.70
USA	12.0	\$64.45	\$774.69
JAPAN	6.8	\$121.40	\$820.66
AUSTRALIA	10.7	\$75.23	\$807.97
TAIWAN	6.7	\$234.91	\$1,578.60
CANADA	14.1	\$62.85	\$886.19
UK	11.7	\$63.50	\$741.05
SINGAPORE	6.0	\$154.83	\$927.43
MALAYSIA	5.8	\$171.15	\$999.52
HONGKONG	5.8	\$133.03	\$768.91
INDIA	8.1	\$64.50	\$522.45
GERMANY	15.5	\$63.42	\$981.11
FRANCE	13.3	\$74.83	\$997.48
INDONESIA	5.5	\$143.24	\$789.25
Overseas Filipinos	19.2	\$53.74	\$1,030.73
		<b>*</b> 10 = 5 =	
Overall Average	9.4	\$125.35	\$1,172.02



# 2017 Top Overnight Destinations (outside NCR) Based on Overnight Guests in Accommodation Establishments PARTIAL REPORT as of MARCH 22, 2018

Destinations	Foreign	Overseas	Domestic	Total
Cebu	2,045,036	13,167	2,339,716	4,397,919
Davao del Sur (including Davao City)	126,894	48,020	1,901,784	2,076,698
Zambales (including SBMA)	54,603	921	2,014,640	2,070,164
Boracay	986,920	42,060	972,994	2,001,974
Albay	477,629	221	1,262,585	1,740,435
Negros Occidental	114,626	357	1,608,903	1,723,886
Palawan	521,961	21,811	892,732	1,436,504
Camarines Sur	298,200	-	1,136,861	1,435,061
lloilo	34,051	1,092	1,352,724	1,387,867
Laguna	63,806	82	1,117,704	1,181,592
Benguet (including Baguio)	52,562	1,788	1,553,586	1,607,936
Bohol	358,910	709	683,081	1,042,700
Leyte (including Tacloban)	38,312	1,704	889,453	929,469
Negros Oriental	148,719	4,662	716,393	869,774
Davao del Norte	13,896	-	853,765	867,661

### How important is tourism in the country?



- √ Fast growing ir dustry.
- High stimulant for business, trade, investment and other economic activities.



- ✓ With proper planning, it optimizes development in the grassroots level.
- ✓ Highly effective tool for environment and culture preservation.



### **IMPACT OF TOURISM INVESTMENTS**



## THE DEPARTMENT OF TOURISM PARTNERS WITH NATIONAL GOVERNMENT AGENCIES









- Accommodation Facilities
- Tourism Enterprise Zones/ Integrated Development
- AREAS OF
  INVESTMENT
  FOR TOP PRIORITY
  PROJECTS
- Transportation Facilities
- Health & Wellness
- MICE Facilities
- Theme Parks
- Farm tourism
- Retirement Village
- Tourism Training Centers and Institutes

### TOP 10 INVESTORS TO THE PHILIPPINES BY COUNTRY AS OF 31 MARCH 2018

- 1. Japan (₱ 7.86 B)
- 2. United Kingdom (₱ 1.54 B)
- 3. Netherlands (₱ 878 M)
- 4. Singapore (₱ 572 M)
- 5. United States of America (₱ 558 M)

- 6. China (₱ 422 M)
- 7. South Korea (₱ 395 M)
- 8. Australia (₱ 325 M)
- 9. Taiwan (₱ 312 M)
- 10. Germany (₱ 163 M)


Source: Philippine Statistics Authority

# TOP 10 INDUSTRIES WHICH ATTRACT THE MOST INVESTMENTS TO THE PHILIPPINES AS OF 31 MARCH 2018


- 1. ELECTRICITY, GAS, STEAM (₱ 104.3 B)
- 2. REAL ESTATE (₱25.1 B)
- 3. MANUFACTURING (₱24.5B)
- 4. WATER SUPPLY: SEWERAGE, WASTE MANAGEMENT (₱ 13.9 B)
- 5. TRANSPORTATION AND STORAGE (₱ 9.9 B)

- 6. ADMINISTRATIVE AND SUPPORT SERVICE (₱ 2.9 B)
- 7. AGRICULTURE (₱1.6B)
- 8. ACCOMMODATION AND FOOD SERVICE
  (₱1.1 B)
- 9. INFORMATION AND COMMUNICATION (₱620 M)
- 10. HUMAN HEALTH AND SOCIAL WORK (₱ 762 M)

Php 184.99 BILLION TOTAL APPROVED INVESTMENTS OF FOREIGN AND FILIPINO NATIONALS



- At the Newport
   City
   Cybertourism
   Economic Zone
- 192 rooms
- Opening November 2018



- At the Newport City Cybertourism Economic Zone
- 350 rooms
- Opening October 2018



Summit Tacloban Hotel in Marasbaras Road, Tacloban

138-room; Opened in April 2018



Seda BGC Tower II in Bonifacio Global City, Taguig

Additional 341 rooms (including 56 serviced apartments); Opening in 2018



Sheraton Manila in Resorts Drive, Pasay city

350 rooms; Opened in March 2018



Seda Circuit Makati 255 rooms; Opening in 2018



Siam 8000 Hotel And Residences in Maryknoll Road, Buhangin, Davao City 120 rooms; Opening 4<sup>th</sup> quarter of 2018



Resort in Punta Engaño, Lapu-Lapu City 250 guestrooms; Opening in 2019



Dusit Thani Residence Davao in Punta Engaño, Lapu-Lapu City 175 guestrooms; Opening in 2019



Seda Bay Area in Aseana City,
Parañaque
350 rooms;
Opening in 2019



The Citadines Apart'Hotel in Citadines, Cebu City
180 rooms;
To to be completed in 2019



Yello! Hotel in Lahug, Cebu City 192 rooms; Opening in January 2019



Aruga by Rockwell 180 rooms; Opening in June 2019

# Daghang Salamati

